

Programmable Voltage Controlled Oscillator (VCXO)

Output: LV-PECL

VG7050EAN

• Frequency range : 50 MHz to 800 MHz

(Tuning resolution: 2.2 ~ 2.8 x10⁻⁹)

Supply voltage : 2.5 V / 3.3 V

• External dimensions : $7.0 \times 5.0 \times 1.5$ mm (8 pins)

• Absolute Pull Range : ±0 to ±180 x 10⁻⁶ (12 steps selectable)

Features

• User-specified one startup frequency, APR and 7-bit I²C address

• User Programming : I²C Interface

• Low jitter PLL technology

Applications

SONET/SDH, OTN, GbE, Fibre Channel

*The I2C-Bus is a trademark of NXP Semiconductors





Product Number (please contact us) X1G004541xxxx00









Specifications (characteristics)

оросиносто (опаказ	,,			
Item	Symbol	Specifications	Conditions / Remarks	
Output frequency range	fo	50 MHz to 800 MHz	It can be changed by I ² C	
Supply voltage	V_{CC}	D: $2.5 \text{ V} \pm 0.125 \text{ V}$, C: $3.3 \text{ V} \pm 0.33 \text{ V}$		
Storage temperature	T_stg	-55 °C to +125 °C	Store as bare product after packing	
Operating temperature	T_use	-40 °C to +85 °C		
Frequency tolerance *1	f_tol	±50 × 10 ⁻⁶	Includes frequency aging (10 years)	
Current consumption	Icc	90 mA Max.	OE Active, L_ECL=50 Ω	
Disable current	I_dis	40 mA Max.	OE Inactive, Output Standby: Hi-Z mode	
		70 mA Max.	OE Inactive, Output Standby: Fix mode	
Absolute pull range	APR	±0 to ±180 x10 ⁻⁶	$Vc = 1.65 V \pm 1.35 V (Vcc = 3.3 V)$	
Absolute pull larige		±0 to ±180 x10 ⁻⁶	$Vc = 1.25 V \pm 1.00 V (Vcc = 2.5 V)$	
Control voltage tuning range	Vc	0 to Vcc		
Frequency change polarity	-	Positive slope		
Symmetry	SYM	45 % to 55 %	At outputs crossing point	
Output voltage	V_{OH}	Vcc-1.025 V Min.	DC characteristics	
Output voltage	V_{OL}	Vcc-1.62 V Max.		
Output load condition	L_ECL	50 Ω	Termination to Vcc - 2.0 V	
In most continue	V_{IH}	70% Vcc Min.	OE, SDA and SCL	
Input voltage	V_{IL}	30% Vcc Max.		
Rise time / Fall time	tr/tf	400 ps Max.	Between 20% and 80% of (VoH-VoL)	
Start-up time	t_str	10 ms Max.	Time at minimum supply voltage to be 0 s	

^{*1} Frequency tolerance includes initial frequency tolerance, temperature variation, supply voltage change, reflow drift and 10 years aging at +25 °C.

Product name (Standard form)

①Model

@Output (E: LV-PECL)

③Parameter Designator (VG7050EAN: SM18xxxx)
 ④Supply voltage (C: 3.3 V Typ., D: 2.5 V Typ.)
 ⑤Frequency tolerance (J: ±50 x 10⁻⁶)
 ⑥Operating temperature (G: -40 ~ +85℃)

©OE Function (H: Active High, L: Active Low)

® Absolute Pull Range (P: Programmable)

Output Standby Type (F: Fix (OUT="L", OUTN="H"), Z: High-Z)

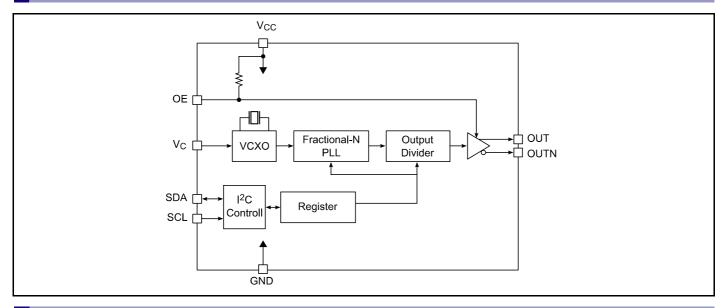
Phase Jitter

	Offset Frequency	125.00 MHz	156.25 MHz	250.00 MHz	425.00 MHz	622.08 MHz	669.33 MHz	794.73 MHz
Phase jitter*2 Typ.	12 kHz to 20 MHz	0.30 ps	0.26 ps	0.26 ps	0.25 ps	0.26 ps	0.26 ps	0.26 ps
	20 kHz to 50 MHz	0.30 ps	0.27 ps	0.27 ps	0.26 ps	0.27 ps	0.27 ps	0.27 ps
	50 kHz to 80 MHz	0.29 ps	0.27 ps	0.27 ps	0.26 ps	0.27 ps	0.27 ps	0.27 ps

^{*2} In order to achieve optimum jitter performance, it is recommended that the capacitor (0.1 μF + 10 μF) between V_{CC} and GND pin should be placed as close to the V_{CC} pin as possible.



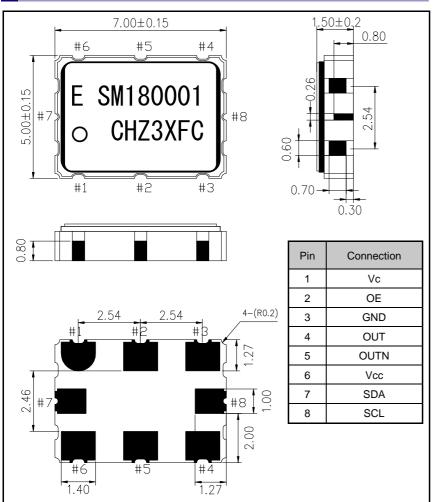
Block diagram

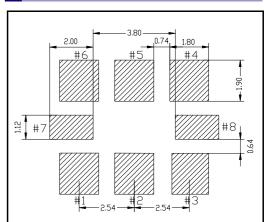


OE Function / OE Standby Type

OE Function	OE Standby Type	Frequency output	Oscillator Stop		
OL I dilottori	OL Standby Type	OE pin	OE pin	OUT,OUTN state	
H: High Active	Z: High-Z	"H" or "OPEN"	"L"	High Impedance	
L: Low Active	Z. High-Z	"L" or "OPEN"	"H"	High impedance	
H: High Active	F: Fix	"H" or "OPEN"	"L"	OUT="L", OUTN="H"	
L: Low Active	1.11	"L" or "OPEN"	"H"	001= L , 001N= 11	

External dimensions (Unit: mm) Footprint (Recommended) (Unit: mm)





In order to achieve optimum jitter performance, it is recommended that the capacitor (0.1 μF + 10 $\mu F)$ between VCC and GND pin should be placed as close to the VCC pin as possible.

PROMOTION OF ENVIRONMENTAL MANAGEMENT SYSTEM CONFORMING TO INTERNATIONAL STANDARDS

At Seiko Epson, all environmental initiatives operate under the Plan-Do-Check-Action (PDCA) cycle designed to achieve continuous improvements. The environmental management system (EMS) operates under the ISO 14001 environmental management standard.

All of our major manufacturing and non-manufacturing sites, in Japan and overseas, completed the acquisition of ISO 14001 certification.

ISO 14000 is an international standard for environmental management that was established by the International Standards Organization in 1996 against the background of growing concern regarding global warming, destruction of the ozone layer, and global deforestation.

WORKING FOR HIGH QUALITY

In order provide high quality and reliable products and services than meet customer needs,

Seiko Epson made early efforts towards obtaining ISO9000 series certification and has acquired ISO9001 for all business establishments in Japan and abroad. We have also acquired ISO/TS 16949 certification that is requested strongly by major automotive manufacturers as standard.

ISO/TS16949 is the international standard that added the sector-specific supplemental requirements for automotive industry based on ISO9001.

Explanation of the mark that are using it for the catalog



►Pb free.



- ► Complies with EU RoHS directive.
 - *About the products without the Pb-free mark.

 Contains Pb in products exempted by EU RoHS directive.

 (Contains Pb in sealing glass, high melting temperature type solder or other.)



▶ Designed for automotive applications such as Car Multimedia, Body Electronics, Remote Keyless Entry etc.



 \blacktriangleright Designed for automotive applications related to driving safety (Engine Control Unit, Air Bag, ESC etc).

Notice

- This material is subject to change without notice.
- Any part of this material may not be reproduced or duplicated in any form or any means without the written permission of Seiko Epson.
- The information about applied circuitry, software, usage, etc. written in this material is intended for reference only. Seiko Epson does
 not assume any liability for the occurrence of infringing on any patent or copyright of a third party. This material does not authorize the
 licensing for any patent or intellectual copyrights.
- When exporting the products or technology described in this material, you should comply with the applicable export control laws and regulations and follow the procedures required by such laws and regulations.
- You are requested not to use the products (and any technical information furnished, if any) for the development and/or manufacture of
 weapon of mass destruction or for other military purposes. You are also requested that you would not make the products available to
 any third party who may use the products for such prohibited purposes.
- These products are intended for general use in electronic equipment. When using them in specific applications that require extremely high reliability, such as the applications stated below, you must obtain permission from Seiko Epson in advance.
 - / Space equipment (artificial satellites, rockets, etc.) / Transportation vehicles and related (automobiles, aircraft, trains, vessels, etc.) / Medical instruments to sustain life / Submarine transmitters / Power stations and related / Fire work equipment and security equipment / traffic control equipment / and others requiring equivalent reliability.
- · All brands or product names mentioned herein are trademarks and/or registered trademarks of their respective.